Semiconductor Optical Amplifier Device (Booster Type)

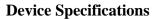
IPSAD1507 (1550nm)

Features


- Wide Optical Bandwidth
- High Output Power
- MQW or Bulk Structure

Applications

- Booster Amplifier
- Telecom and Datacom
- Loss Compensation



| Parameter | Crmbal | Specifications | | | Unit | |
|---------------------------------------|-------------------------------|----------------|------|------|------|--|
| rarameter | Symbol | Min. | Typ. | Max. | Unit | |
| Drive Current | I_{F} | - | 700 | - | mA | |
| Operating Wavelength | $\lambda_{ m o}$ | - | 1550 | - | nm | |
| 3dB Optical Bandwidth | $\Delta \lambda_{3 	ext{dB}}$ | - | 60 | - | nm | |
| Small Signal Gain at @ - 25dBm Signal | G_{max} | 12 | 14 | - | dB | |
| Gain Ripple with Respect to λ | ΔG | - | - | 1.5 | dB | |
| Saturation Output Power | P _{sat} | 13 | 16 | - | dBm | |
| Noise Figure | NF | - | - | 9 | dB | |
| Polarization Dependent Gain | PDG | 10 | - | - | dB | |

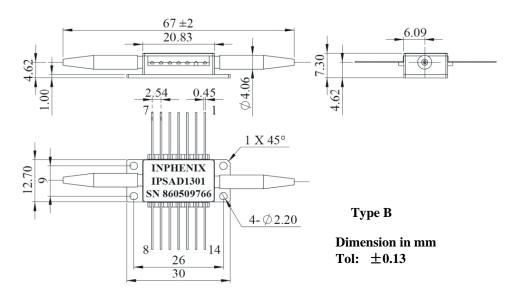




Absolute Maximum Ratings

| Parameter | Min. | Max. | Unit | |
|------------------------------|---|------|------|--|
| Operating Temperature | - 20 | 70 | °C | |
| Storage Temperature | - 40 | 85 | °C | |
| SOA Forward Current | - | 1000 | mA | |
| SOA Reverse Voltage | = | 2.5 | V | |
| TEC Drive Current | - | 1.5 | A | |
| TEC Drive Voltage | = | 3.6 | V | |
| Thermistor Resistance | 10kΩ @ 25°C | | | |
| SOA Chip Temperature Setting | 25°C | | | |
| Fiber Type | SMF/PMF/MMF ClearCurve Fiber | | | |
| Fiber Jacket | 250µm tight buffer with/without 900µm loose | | | |
| | tube, or 900µm tight buffer | | | |
| Package | 14-pin Butterfly Type B or C | | | |

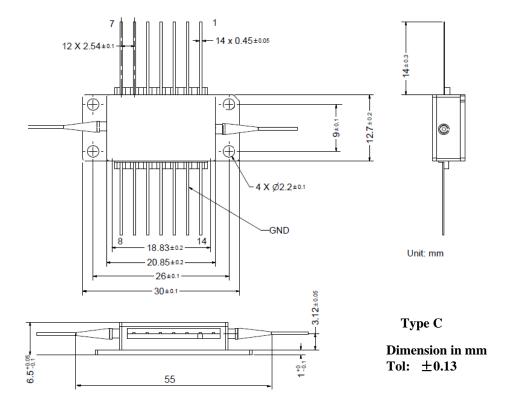
Package Dimensions



Pin Definition

| Pin | 14-pin Butterfly | | |
|-----|------------------|--|--|
| 1 | TEC(+) | | |
| 2 | NC | | |
| 3 | Thermistor * | | |
| 4 | Thermistor * | | |
| 5 | NC | | |
| 6 | NC | | |
| 7 | NC | | |
| 8 | NC | | |
| 9 | NC | | |
| 10 | SOA(+) | | |
| 11 | SOA(-) | | |
| 12 | NC | | |
| 13 | Case | | |
| 14 | TEC(-) | | |

Option: Pin 2 & Pin 5 for thermistor



Pin Definition

| Pin | 14-pin Butterfly |
|-----|------------------|
| 1 | TEC(+) |
| 2 | NC |
| 3 | Thermistor * |
| 4 | Thermistor * |
| 5 | NC |
| 6 | NC |
| 7 | NC |
| 8 | NC |
| 9 | NC |
| 10 | SOA(+) |
| 11 | SOA(-) |
| 12 | NC |
| 13 | Case |
| 14 | TEC(-) |

Option: Pin 2 & Pin 5 for thermistor

Part Numbering System

| | IPS | SADXXXX | \Box | | |
|--|-----------------------------|--------------|--------|--|--|
| Model: IPSADXXXX: SOA | Device | | | | |
| Package: 5: 14-pin Butterfly, T 6: 14-pin Butterfly, T | • • | | | | |
| Fiber Type: 1: SM fiber 2: PM fiber | 3: MM fiber 8: SM ClearC | Curve fiber* | | | |
| Jacket Type: 1: 900μm 2: 250μm | | | | | |
| Connector Type: | | | | | |
| 0: No Connectors 3: FC/APC 4: FC/UPC 7: SC/APC | | | | | |

Example: IPSAD1301-5110: 1310nm SOA in 14-pin Butterfly Package with $900\mu m$ SM Fiber with no Connectors.

* SM ClearCurve fiber is not available on IPSAD0801, IPSAD0901 and IPSAD0902 products.

Corporate Office

8: SC/UPC

250 North Mines Rd Livermore, CA 94551 Tel: 925.606.8809 Fax: 925.606.8810 www.inphenix.com sales@inphenix.com

All information contained herein is believed to be accurate and is subject to change without notification. No responsibility is assumed. Please contact InPhenix for more information. InPhenix and the InPhenix logo are trademarks of InPhenix Inc. All rights are reserved.